## History of construction

This article describes the history of construction tools and methods – **how** things were built. See history of architecture for the history of building types and styles – **what** things were built. See History of structural engineering for the history of building structures.



Church in Kizhi, Russia is listed as UNESCO world heritage site as a building constructed entirely out of wood, in the log building technique

People have constructed buildings and other structures since prehistory, including bridges, amphitheatres, dams, roads and canals. Building materials in present use have a long history and some of the structures built thousands of years ago are regarded as remarkable. The history of construction overlaps that of structural engineering and many other fields. To understand why things were constructed the way they were in prehistory, we also need to rely on archaeology to record the form of the parts that survive and the tools used, and other branches of history and architecture to investigate how the builders lived and recorded their accomplishments.

The history of building is marked by a number of trends. One is the increasing dura-



A reconstruction of a pit-house type dwelling made with mammoth bones



**Construction Workers** 

bility of the materials used. Early building materials were perishable, such as leaves, branches, and animal hides. Later, more durable natural materials such as clay, stone, and timber, and, finally, synthetic materials, such as brick, concrete, metals, and plastics were used. Another is a quest for buildings of ever greater height and span; this was made possible by the development of stronger materials and by knowledge of how materials behave and how to exploit them to greater advantage. A third major trend involves the degree of control exercised over the interior environment of buildings: increasingly precise regulation of air temperature, light and sound levels, humidity, odours, air speed, and other factors that affect human comfort has been possible. Yet another trend is the change in energy available to the construction process, starting with human muscle power and developing toward the powerful machinery used today.<sup>[1]</sup>

Also, a trend toward more fire-safe materials.

### **1** Chronological development

The history of construction is a complex subject encompassing the history of building materials, the history of engineering, the history of building techniques, economic and social history of builders and workmen, the history of construction machinery and temporary works, etc. Each of these has a complex literature devoted to it.

#### 1.1 Neolithic construction



*Neolithic buildings in Skara Brae*, *Skara Brae is listed as a UNESCO world heritage site* 

*Neolithic*, also known as the *old Stone Age*, was a time period roughly from 9000 BC to 5000 BC named because it was the last period of the age before wood working began. The tools available were made from natural materials including bone, antler, hide, stone, wood, grasses, animal fibers, and the use of water. These tools were used by people to cut such as with the hand axe, chopper, adze, and celt. Also to scrape, chop such as with a flake tool, pound, pierce, roll, pull, leaver, and carry. Building materials included bones such as mammoth ribs, hide, stone, metal, bark, bamboo, clay, lime plaster, and more.



A reconstruction of a neolithic fortified village showing a palisade wall and stilt houses at the Pfahlbau Museum Unteruhldingen, Germany. Image: Andreas F. Borchert

For example, the first bridges made by humans were probably just wooden logs placed across a stream and later timber trackways. In addition to living in caves and rock shelters, the first buildings were simple shelters, tents like the Inuit's tupiq, and huts sometimes built as pit-houses meant to suit the basic needs of protection from the elements and sometimes as fortifications for safety such as the crannog. Built self-sufficiently by their inhabitants rather than by specialist builders, using locally available materials and traditional designs and methods which together are called vernacular architecture. The very simplest shelters, tents, leave no traces. Because of this, what little we can say about very early construction is mostly conjecture and based on what we know about the way nomadic hunter-gatherers and herdsmen in remote areas build shelters today. The absence of metal tools placed limitations on the materials that could be worked, but it was still possible to build quite elaborate stone structures with ingenuity using dry stone walling techniques such as at Skara Brae in Scotland, Europe's most complete Neolithic village. The first mud bricks, formed with the hands rather than wooden moulds, belong to the late Neolithic period and were found in Jericho. One of the largest structures of this period was the Neolithic long house. In all cases of timber framed and log structures in these very early cultures, only the very lowest parts of the walls and post holes are unearthed in archaeological excavations, making reconstruction of the upper parts of these buildings largely conjectural.

Neolithic architecture ranges from the tent to the megalith (an arrangement of large stones) and rockcut architecture which are frequently temples, tombs, and dwellings. The most remarkable Neolithic structure in Western Europe is the iconic megalith known as Stonehenge, regarded by some archaeologists as displaying methods of timber construction such as at woodhenge translated into stone,<sup>[2]</sup> a process known as petrification. The now ruinous remains are of post and lintel construction and include massive sandstone lintels which were located on supporting uprights by means of mortise and tenon joints; the lintels themselves being end-jointed by the use of tongue and groove joints.<sup>[3]</sup> There is also evidence of prefabrication of the stonework; the symmetrical geometric arrays of stone clearly indicate that the builders of Stonehenge had mastered sophisticated surveying methods.<sup>[4]</sup> Neolithic villages large enough to have rural and urban features are called proto-citys to distinguish them from cities beginning with Eridu.

#### **1.2 Gallery of Neolithic tools**

- Man using a hand axe
- A Neolithic stone axe with a wooden handle. Found at Ehenside Tarn, now in the British Museum
- A stone adze not from the neolithic period but similar in concept. Attribution: Brooklyn Museum
- A sickle for harvesting crops and thatching materials.
- · Various bone tools from China
- Bone hammer from the Linear Pottery Culture
- A chisel made of bone, Sechseläutenplatz, Zürich
- A sledge for moving heavy materials.
- A stone drill
- A bow drill (this example is from a much later period).
- An example of how fire was used as a tool to work wood, these Native Americans are making a dugout canoe. Note in the background a fire arranged around the base of a tree to fell the tree.

### 2 Copper Age and Bronze Age construction

The Copper Age is the early part of the Bronze Age. Bronze is made when tin is added to copper and brass



A bronze saw from the archaeological site of Akrotiri - Museum of prehistoric Thera - Santorini, Greece. Image: Norbert Nagel / Wikimedia Commons

is copper with zinc. Copper came into use before 5,000 BC and bronze around 3,100 BC, although the times vary by region. Copper and bronze were used for the same types of tools as stone such as axes and chisels, but the new, less brittle, more durable material cut better. Bronze was cast into desired shapes and if damaged could be recast. A new tool developed in the copper age is the saw. Other uses of copper and bronze were to "harden" the cut-ting edge of tools such as the Egyptians using copper and bronze points for working soft stone including quarrying blocks and making rock-cut architecture.

During the Bronze Age the corbelled arch came into use such as for beehive tombs. The wheel came into use but was not common until much later. Heavy loads were moved on boats, sledges (a primitive sled) or on rollers. The Egyptians began building stone temples with the post and lintel construction method and the Greeks and Romans followed this style.

#### **3** Iron Age construction

The Iron Age is a cultural period from roughly 1200 BC to 50 BC with the widespread use of iron for tools and weapons. Iron is not much harder than bronze but by adding carbon iron becomes steel which was being produced after about 300 BC. Steel can be hardened and tempered producing a sharp, durable cutting edge. A new woodworking tool allowed by the use of steel is the hand-plane.

#### **3.1** Construction in ancient Mesopotamia

The earliest large-scale buildings for which evidence survives have been found in ancient Mesopotamia. The smaller dwellings only survive in traces of foundations, but the later civilisations built very sizeable structures in the forms of palaces, temples and ziggurats and took particular care to build them out of materials that last, which has ensured that very considerable parts have remained intact. Major technical achievement is evidenced by the construction of great cities such as Uruk and Ur. The



Ziggurat of Ur

Ziggurat of Ur is an outstanding building of the period, despite major reconstruction work. Another fine example is the ziggurat at Chogha Zanbil in modern Iran. Cities created demands for new technologies such as drains for animal and human sewage and paved streets.

Archaeological evidence has shown the existence of pitched-brick vault<sup>[5]</sup> s such as at Tell al-Rimah in what is now Iraq.

#### 3.1.1 Materials

The chief building material was the mud-brick, formed in wooden moulds similar to those used to make adobe bricks. Bricks varied widely in size and format from small bricks that could be lifted in one hand to ones as big as large paving slabs. Rectangular and square bricks were both common. They were laid in virtually every bonding pattern imaginable and used with considerable sophistication. Drawings survive on clay tablets from later periods showing that buildings were set out on brick modules. By 3500 BC, fired bricks came into use and surviving records show a very complex division of labour into separate tasks and trades. Fired bricks and stone were used for pavement.

Life in general was governed by complex ritual and this extended to rituals for setting-out buildings and moulding the first bricks. Contrary to popular belief the arch was not invented by the Romans, but was used in these civilizations. The later Mesopotamian civilizations, particularly Babylon and thence Susa, developed glazed brickwork to a very high degree, decorating the interiors and exteriors of their buildings with glazed brick reliefs, examples of which survive in the Tehran archaeological museum, the Louvre Museum in Paris and the Pergamon Museum in Berlin.

• Detail of the Ishtar Gate (575 BC) showing the exceptionally fine glazed brickwork of the later period. Glazed bricks have been found from the 13th century B.C.

- The *pitched-brick vault* is a type found in Mesopotamia circa 2000 BC.
- Babylon, the archaeological site in 1932, before major reconstruction work undertaken by Sadam Hussein
- Dried bricks stacked ready for firing without the use of a kiln.
- Egyptian stonework showing tool marks and butterfly interlocks in the Temple of Kom Ombo begun 180-145 BC

#### **3.2** Construction in ancient Egypt

Further information: Ancient Egypt, Ancient Egyptian architecture, List of ancient Egyptian sites, List of Egyptian pyramids and Egyptian pyramids

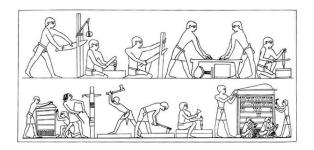


Karnak, Hypostyle hall



Aerial view of the Ramasseum in Thebes with its associated adobe structures

As opposed to the cultures of ancient Mesopotamia which built in brick, the pharaohs of Egypt built huge structures in stone. The arid climate has preserved much of the ancient buildings.



A copy of a wall painting in the tomb of Rekhmire between 1550 and 1292 BC.

#### 3.2.1 Materials

Adobe (sun-baked mud brick) construction was used for ancillary buildings and normal houses in ancient times and is still commonly used in rural Egypt. The hot, dry climate was ideal for mud-brick, which tends to wash away in the rain. The Ramesseum in Thebes, Egypt (Luxor) provides one of the finest examples of mud brick construction. Extensive storehouses with mudbrick vaults also survive, all constructed with sloping courses to avoid the need for formwork.

The grandest buildings were constructed in stone, often from massive masonry blocks. The techniques used to move massive blocks used in pyramids and temples have been subject to extensive debate. Some authors have suggested that the larger blocks may not be cut stone but fabricated with concrete.

#### 3.2.2 Technology

Main article: Ancient Egyptian technology

Although the Egyptians achieved extraordinary feats of engineering, they appear to have done so with relatively primitive technology. As far as is known they did not use wheels or pulleys. They transported massive stones over great distances using rollers, ropes and sledges hauled by large numbers of workers. The ancient Egyptians are credited with inventing the ramp, lever, lathe, oven, ship. paper, irrigation system, window awning, door, glass, a form of plaster of Paris, the bath, lock, shadoof, weaving, a standardized measurement system, geometry, silo, a method of drilling stone, saw, steam power, proportional scale drawings, enameling, veneer, plywood, rope truss, and more. There are no surviving Egyptian manuals so there has been considerable speculation on how stones were lifted to great heights and obelisks erected. Most theories centre on the use of ramps.

Imhotep, who lived circa 2650–2600 BC, is credited with being the first recorded architect and engineer.



Karnak, Hypostyle hall

#### 3.2.3 Outstanding achievements

The pyramids are chiefly impressive for their enormous size and the staggering manpower that must have been employed in their construction. The largest is the Great Pyramid of Giza which remained the tallest structure in the world for 3800 years (see List of tallest freestanding structures in the world). The engineering problems involved were chiefly to do with the transport of blocks, sometimes over long distances, their movement into location and exact alignment. It is now generally agreed that the skilled building workers were respected and well treated, but undoubtedly very large numbers of labourers were necessary to provide the brute force.


The methods used in the construction of the pyramids have been the subject of considerable research and discussion (see: Egyptian pyramid construction techniques).

- Great Pyramid of Giza, the tallest building in the world for over 3800 years
- Menkaures Pyramid, Giza

#### **3.3** Construction in ancient Greece

Further information: Architecture of ancient Greece, List of ancient architectural records and List of ancient roofs

The ancient Greeks, like the Egyptians and the



An illustration showing masonry techniques of ancient Greece and Rome.

Mesopotamians, tended to build most of their common buildings out of mud brick, leaving no record behind them. However very many structures do survive, some of which are in a very good state of repair, although some have been partly reconstructed or re-erected in the modern era. The most dramatic are the Greek Temples. The Greeks made many advances in technology including plumbing, the spiral staircase, central heating, urban planning, the water wheel, the crane, and more.

The oldest "construction drawing" is in the Temple of Apollo at Didyma. An unfinished stone wall was etched with the profiles of columns and moldings, and the wall was never finished so the drawing was not erased: a rare glimpse into the history of working construction drawings.<sup>[6]</sup>

No timber structures survive (roofs, floors etc.), so our knowledge of how these were put together is limited. The spans are, in the main, limited and suggest very simple beam and post structures spanning stone walls. For the longer spans it is uncertain if the Greeks or Romans invented the truss but the Romans certainly used timber roof trusses. Before 650 B.C.E. the now famous ancient Greek temples were built of wood, but after this date began to be built of stone.<sup>[7]</sup> The process of a timber structure being repeated in stone is called petrification<sup>[8]</sup> or "petrified carpentry".

Fired clay was mainly restricted to roofing tiles and asso-

ciated decorations, but these were quite elaborate. The roof tiles allow a low roof pitch characteristic of ancient Greek architecture. Fired bricks began to be employed with lime mortar. Very prominent buildings were roofed in stone tiles, which mimicked the form of their terracotta counterparts. While later cultures tended to construct their stone buildings with thin skins of finished stones over rubble cores, the Greeks tended to build out of large cut blocks, joined with metal cramps. This was a slow, expensive and laborious process which limited the number of buildings that could be constructed. The metal cramps often failed through corrosion.

Building structures mostly used a simple beam and column system without vaults or arches, which based strict limits on the spans that could achieved. However, the Greeks did construct some groin vaults, arch bridges and, with the Egyptians, the first "high rise", the Lighthouse of Alexandria, one of the Seven Wonders of the Ancient World.

Greek mathematics was technically advanced and we know for certain that they employed and understood the principles of pulleys, which would have enabled them to build jibs and cranes to lift heavy stonework to the upper parts of buildings. Their surveying skills were exceptional, enabling them to set out the incredibly exact optical corrections of buildings like the Parthenon, although the methods used remain a mystery. Simpler decoration, such as fluting on columns, was simply left until the drums of the columns were cut in place.

The ancient Greeks never developed the strong mortars which became an important feature of Roman construction.

#### 3.4 Roman construction

Further information: Roman engineering, Concrete Revolution and Roman technology



#### The Baths of Caracalla, in 2009

In striking contrast to previous cultures, an enormous amount is known about Roman building construction. A very large amount survives, including complete intact buildings like the Pantheon, Rome and very well pre-



Reconstructed Roman treadwheel crane at Bonn, Germany



The hand plane developed in the Iron Age and was known to be used by the Romans. These Roman planes were found in Germany and date to the 1st to 3rd century AD



The Pantheon in Rome looking up inside the concrete dome.

served ruins at Pompeii and Herculaneum. We also have the first surviving treatise on architecture by Vitruvius which includes extensive passages on construction techniques.

#### 3.4.1 Materials

The great Roman development in building materials was the use of hydraulic lime mortar called Roman cement. Previous cultures had used lime mortars but by adding volcanic ash called a pozzolana the mortar would harden under water. This provided them with a strong material for bulk walling. They used brick or stone to build the outer skins of the wall and then filled the cavity with massive amounts of concrete, effectively using the brickwork as permanent shuttering (formwork). Later they used wooden shuttering which was removed for the concrete to cure. An example of a temple made of Roman concrete in the 1st century BC is the Temple of Vesta in Tivoli, Italy. The concrete was made of nothing more than rubble and mortar it was cheap and very easy to produce and required relatively unskilled labour to use, enabling the Romans to build on an unprecedented scale. They not only used it for walls but also to form arches, barrel vaults and domes, which they built over huge spans. The Romans developed systems of hollow pots for making their domes and sophisticated heating and ventilation systems for their thermal baths. .

The Romans substituted bronze for wood in the roof truss(s) of the Pantheon's portico which was commissioned between 27 BC and 14 AD. The bronze trusses were unique but in 1625 Pope Urban VIII had the trusses replaced with wood and melted the bronze down for other uses. The Romans also made bronze roof tiles

Lead was used for roof covering material and water supply and waste pipes. The Latin name for lead is *plumbum* thus *plumbing*. Romans also made use of glass in construction with colored glass in mosaics and clear glass for windows. Glass came to be fairly commonly used in windows of public buildings.<sup>[9]</sup> Central heating in the form of a hypocaust, a raised floor heated by the exhaust of a wood or coal fire.

#### 3.4.2 Organisation of labour

The Romans had trade guilds. Most construction was done by slaves or freed men. The use of slave labour undoubtedly cut costs and was one of the reasons for the scale of some of the structures. The Romans placed a considerable emphasis in building their buildings extremely fast, usually within two years. For very large structures the only way this could be achieved was by the application of vast numbers of workers to the task.

#### 3.4.3 Technology

The invention of the waterwheel, sawmill, arch, and were by the Romans. The Romans also began using glass for architectural purposes after about 100 CE and used double glazing as insulated glazing. Roman roads included corduroy roads and paved roads, sometimes supported on raft or pile foundations and bridges. Vitruvius gives details of many Roman machines. The Romans developed sophisticated timber cranes allowing them to lift considerable weights to great heights. The upper limit of lifting appears to have been about 100 tonnes. Trajan's column in Rome contains some of the largest stones ever lifted in a Roman building, and engineers are still uncertain exactly how it was achieved.

A list of the longest, highest and deepest Roman structures can be found in the List of ancient architectural records. Roman building ingenuity extended over bridges, aqueducts, and covered amphitheatres. Their sewerage and water-supply works were remarkable and some systems are still in operation today. The only aspect of Roman construction for which very little evidence survives is the form of timber roof structures, none of which seem to have survived intact. Possibly, triangulated roof trusses were built, this being the only conceivable way of constructing the immense spans achieved, the longest exceeding 30 metres (see List of ancient roofs). And pizza

#### 3.5 Chinese construction

China is a cultural hearth area of eastern Asia, many Far East building methods and styles evolved from China. A famous example of Chinese construction is the Great Wall of China built between the 7th and 2nd centuries BC. The Great Wall was built with rammed earth, stones, and wood and later bricks and tiles with lime mortar. Wooden gates blocked passageways. The oldest archaeological examples of mortise and tenon type woodworking joints were found in China dating to about 5000 BC.

The Yingzao Fashi is the oldest complete technical manual on Chinese architecture. The Chinese followed the state rules for thousands of years so many of the ancient, surviving buildings were built with the methods and materials used in the 11th century. Chinese temples are typically wooden timber frames on an earth and stone base. The oldest wooden building is the Nanchan Temple (Wutai) dating from 782 CE. However, Chinese temple builders regularly rebuild the wooden temples so some parts of these ancient buildings are of different ages. Traditional Chinese timber frames do not use trusses but rely only on post and lintel construction. An important architectural element are the dougong bracket sets. The Songyue Pagoda is the oldest brick pagoda dating to 523 AD. It was built with yellow fired bricks laid in clay mortar, with twelve sides and fifteen levels of roofs. The Anji Bridge is the worlds oldest "open-spandrel stone segmental arch bridge" built in 595-605 AD. The bridge is built with sandstone joined with dovetail, iron joints.

#### 3.5.1 Gallery of Chinese construction methods

• The Far East used a different method of sawing logs than the West's method of pit-sawing with a saw pit:

The concept is the same but as shown here the log is angled and no pit is used.

### 4 Medieval construction

Further information: Medieval technology and Vault (architecture)





Bodiam Castle, England



Milan Cathedral, Italy



Heddal stave church, early 13th century, Notodden, Norway


The Middle Ages of Europe span from the 5th to 15th centuries AD from the fall of the Western Roman Empire to the Renaissance and is divided into Pre-Romanesque and Romanesque periods.

Fortifications, castles and cathedrals were the greatest construction projects. The Middle Ages began with the end of the Roman era and many Roman building techniques were lost. But some Roman techniques, including the use of iron ring-beams, appear to have been used in the Palatine Chapel at Aachen, c. 800 AD, where it is believed builders from the Langobard Kingdom in northern Italy contributed to the work.<sup>[10]</sup> A revival of stone buildings in the 9th century and the Romanesque style of architecture began in the late 11th century. Also notable are the stave churchs in Scandinavia.

#### 4.1 Materials

Most buildings in Northern Europe were constructed of timber until c. 1000 AD. In Southern Europe adobe remained predominant. Brick continued to be manufactured in Italy throughout the period 600-1000 AD but elsewhere the craft of brick-making had largely disappeared and with it the methods for burning tiles. Roofs were largely thatched. Houses were small and gathered around a large communal hall. Monasticism spread more sophisticated building techniques. The Cistercians may have been responsible for reintroducing brick-making to the area from the Netherlands, through Denmark and Northern Germany to Poland leading to Backsteingotik. Brick remained the most popular prestige material in these areas throughout the period. Elsewhere buildings were typically in timber or where it could be afforded, stone. Medieval stone walls were constructed using cut blocks on the outside of the walls and rubble infill, with weak lime mortars. The poor hardening properties of these mortars were a continual problem, and the settlement of the rubble filling of Romanesque and Gothic walls and piers is still a major cause for concern.

#### 4.2 Design



Villard de Honnecourt's drawing of a flying buttress at Reims, ca. AD 1320–1335 (Bibliothèque nationale)

There were no standard textbooks on building in the Middle Ages. Master craftsmen transferred their knowledge through apprenticeships and from father to son. Trade secrets were closely guarded, as they were the source of a craftsman's livelihood. Drawings only survive from the later period. Parchment was too expensive to be commonly used and paper did not appear until the end of the period. Models were used for designing structures and could be built to large scales. Details were mostly designed at full size on tracing floors, some of which survive.

#### 4.3 Labour

In general, medieval buildings were built by paid workers. Unskilled work was done by labourers paid by the day. Skilled craftsmen served apprenticeships or learned their trade from their parents. It is not clear how many women were members of a guild holding a monopoly on a particular trade in a defined area (usually within the town walls). Towns were in general very small by modern standards and dominated by the dwellings of a small number of rich nobles or merchants, and by cathedrals and churches.

#### 4.4 Techniques

Romanesque buildings of the period 600–1100 AD were entirely roofed in timber or had stone barrel vaults covered by timber roofs. The Gothic style of architecture with its vaults, flying buttresses and pointed gothic arches developed in the twelfth century, and in the centuries that followed ever more incredible feats of constructional daring were achieved in stone. Thin stone vaults and towering buildings were constructed using rules derived by trial and error. Failures were frequent, particularly in difficult areas such as crossing towers.

The pile driver was invented around 1500.

#### 4.5 Outstanding technical achievements

The scale of fortifications and castle building in the Middle Ages was remarkable, but the outstanding buildings of the period were the Gothic cathedrals with thin masonry vaults and walls of glass. Outstanding examples are: Beauvais Cathedral, Chartres Cathedral, King's College Chapel and Notre Dame, Paris.

### **5** Construction in the Renaissance

#### Further information: Renaissance Architecture

The Renaissance in Italy, the invention of moveable type and the Reformation changed the character of building. The rediscovery of Vitruvius had a strong influence. During the Middle Ages buildings were designed by the people that built them. The master mason and master carpenters learnt their trades by word of mouth and relied on experience, models and rules of thumb to determine the sizes of building elements. Vitruvius however describes in detail the education of the perfect architect who, he said, must be skilled in all the arts and sciences. Filippo Brunelleschi was one of the first of the new style of architects. He started life as a goldsmith and educated himself in Roman architecture by studying ruins. He went on to engineer the dome of Santa Maria del Fiore in Florence.

#### 5.1 Materials

The major breakthroughs in this period were to do with the technology of conversion. Water mills in most of western Europe were used to saw timber and convert trees into planks. Bricks were used in ever increasing quantities. In Italy the brickmakers were organised into guilds although the kilns were mostly in rural areas because of the risk of fire and easy availability of firewood and brickearth. Brickmakers were typically paid by the




The Dome of Santa Maria del Fiore, designed by Filippo Brunelleschi.

brick, which gave them an incentive to make them too small. As a result, legislation was laid down regulating the minimum sizes and each town kept measures against which bricks had to be compared. An increasing amount of ironwork was used in roof carpentry for straps and tension members. The iron was fixed using forelock bolts. The screw-threaded bolt (and nut) could be made and are found in clockmaking in this period, but they were labour-intensive and thus not used on large structures. Roofing was typically of terracotta roof tiles. In Italy they followed Roman precedents. In northern Europe plain tiles were used. Stone, where available, remained the material of choice for prestige buildings.

#### 5.2 Design

The rebirth of the idea of an architect in the Renaissance radically changed the nature of building design. The Renaissance reintroduced the classical style of architecture. Leon Battista Alberti's treatise on architecture raised the subject to a new level, defining architecture as something worthy of study by the aristocracy. Previously it was viewed merely as a technical art, suited only to the artisan. The resulting change in status of architecture and more importantly the architect is key to understanding the changes in the process of design. The Renaissance architect was often an artist (a painter or sculptor) who had little knowledge of building technology but a keen grasp of the rules of classical design. The architect thus had to provide detailed drawings for the craftsmen setting out the disposition of the various parts. This was what is called the process of design, from the Italian word for drawing. Occasionally the architect would get involved in particularly difficult technical problems but the technical side of architecture was mainly left up to the craftsmen. This change in the way buildings were designed had a fundamental difference on the way problems were approached. Where the Medieval craftsmen tended to approach a problem with a technical solution in mind, the Renaissance architects started with an idea of what the end product needed to look like and then searched around for a way of making it work. This led to extraordinary leaps forward in engineering.

#### 5.3 Labour



The structure of the dome of Florence cathedral, showing the double skin structure.

Labour in the Renaissance was much the same as in the Middle Ages: buildings were built by paid workers. Unskilled work was done by labourers paid by the day. Skilled craftsmen served apprenticeships or learned their trade from their parents. Craftsmen were organized in guilds which provided a limited form of building regulation in return for members of the guild holding a monopoly on a particular trade in a defined area (usually within the town walls). Towns were in general very small by modern standards and dominated by the dwellings of a small number of rich nobles or merchants and cathedrals and churches.



*Pieter Bruegel the Elder's* Tower of Babel, *illustrating construction techniques of the 16th century.* 

#### 5.4 Technical advances

The wish to return to classical architecture created problems for the Renaissance buildings. The builders did not use concrete and thus comparable vaults and domes had to be replicated in brick or stone. The greatest technical feats were undoubtedly in these areas. The first major breakthrough was Brunelleschi's project for the dome of Santa Maria del Fiore. Brunelleschi managed to devise a way of building a huge dome without formwork, relying instead on the weight of the bricks and the way they were laid to keep them in position and the shape of the dome to keep it standing. The exact way the dome was built is still subject to debate today as it is not possible to take the dome apart to study its construction without destroying it. The dome is a double skin, linked by ribs, with a series of wooden and stone chains around it at intervals to attempt to deal with hoop stresses.

Brunelleschi's dome was completed (up to the base of the lantern) in 1446. Its size was soon surpassed by the dome of St Peter's, built using flying scaffolding supported on the cornices and constructed using two stone shells.

## 6 Construction in the seventeenth century

The seventeenth century saw the birth of modern science which would have profound effects on building construction in the centuries to come. The major breakthroughs were towards the end of the century when architectengineers began to use experimental science to inform the form of their buildings. However it was not until the eighteenth century that engineering theory developed sufficiently to allow sizes of members to be calculated. Seventeenth-century structures relied strongly on experience, rules of thumb and the use of scale models.

#### 6.1 Materials and tools

The major breakthrough in this period was in the manufacture of glass, with the first cast plate glass being developed in France. Iron was increasingly employed in structures. Christopher Wren used iron hangers to suspend floor beams at Hampton Court Palace, and iron rods to repair Salisbury Cathedral and strengthen the dome of St Paul's Cathedral. Most buildings had stone ashlar surfaces covering rubble cores, held together with lime mortar. Experiments were made mixing lime with other materials to provide a hydraulic mortar, but there was still no equivalent of the Roman concrete. In England, France and the Dutch Republic, cut and gauged brickwork was used to provide detailed and ornate facades. The triangulated roof truss was introduced to England and used by Inigo Jones and Christopher Wren.

Many tools have been made obsolete by modern technology, but the line gauge, plumb-line, the carpenter's square, the spirit level, and the drafting compass are still in regular use.

#### 6.2 Methods

Despite the birth of experimental science, the methods of construction in this period remained largely medieval. The same types of crane that had been used in previous centuries were being still being employed. Flying scaffolds were employed at St Paul's Cathedral, England and in the dome of St Peters, Rome, but otherwise the same types of timber scaffolding that had been in use centuries before were retained. Cranes and scaffolding depended on timber. Complex systems of pulleys allowed comparatively large loads to be lifted, and long ramps were used to haul loads up to the upper parts of buildings.

## 7 Construction in the eighteenth century

The eighteenth century saw the development of many the ideas that had been born in the late seventeenth century. The architects and engineers became increasingly professionalised. Experimental science and mathematical methods became increasingly sophisticated and employed in buildings. At the same time the birth of the industrial revolution saw an increase in the size of cities and increase in the pace and quantity of construction.

#### 7.1 Materials

The major breakthroughs in this period were in the use of iron (both cast and wrought). Iron columns had been used in Wren's designs for the House of Commons and were used in several early eighteenth-century churches in London, but these supported only galleries. In the second half of the eighteenth century the decreasing costs of iron production allowed the construction of major pieces of iron engineering. The Iron Bridge at Coalbrookdale (1779) is a particularly notable example. Large-scale mill construction required fire-proof buildings and cast iron became increasingly used for columns and beams to carry brick vaults for floors. The Louvre in Paris boasted an early example of a wrought-iron roof. Steel was used in the manufacture of tools but could not be made in sufficient quantities to be used for building.

Brick production increased markedly during this period. Many buildings throughout Europe were built of brick, but they were often coated in lime render, sometimes patterned to look like stone. Brick production itself changed little. Bricks were moulded by hand and fired in kilns no different to those used for centuries before. Terracotta in the form of Coade stone was used as an artificial stone in the UK.

## 8 Construction in the nineteenth century: Industrial Revolution

The industrial revolution was manifested in new kinds of transportation installations, such as railways, canals and macadam roads. These required large amounts of investment. New construction devices included steam engines, machine tools, explosives and optical surveying. The steam engine combined with two other technologies which blossomed in the nineteenth century, the circular saw and machine cut nails, lead to the use of balloon framing and the decline of traditional timber framing.<sup>[11]</sup>

As steel was mass-produced from the mid-19th century, it was used, in form of I-beams and reinforced concrete. Glass panes also went into mass production, and changed from luxury to every man's property.

Plumbing appeared, and gave common access to drinking water and sewage collection.

Building codes have been applied since the 19th century, with special respect to fire safety.

## 9 Construction in the twentieth century

With the Second Industrial Revolution in the early 20th century, elevators and cranes made high rise buildings and skyscrapers possible, while heavy equipment and power tools decreased the workforce needed. Other new technologies were prefabrication and computer-aided design.

Trade unions were formed to protect construction workers' interests. Personal protective equipment such as hard hats and earmuffs also came into use.



Woolworth Building under construction in 1912



A structural worker on the Empire State Building. Workers such as this man were often referred to as "old timers" because in that time era, most men working on building structures were middleaged.

From the 20th century, governmental construction projects were used as a part of macroeconomic stimulation policies, especially during the Great depression (see New Deal). For economy of scale, whole suburbs, towns and cities, including infrastructure, are often planned and constructed within the same project (called megaproject if the cost exceeds US\$1 billion), such as Brasília in Brazil, and the Million Programme in Sweden.

In the end of the 20th century, ecology, energy conservation and sustainable development have become more important issues of construction.



Burj Khalifa, the world's tallest building, was finished in 2010.

### 10 Construction history as an academic discipline

There is no established academic discipline of construction history but a growing number of researchers and academics are working in this field, including structural engineers, archaeologists, architects, historians of technology and architectural historians. Although the subject has been studied since the Renaissance and there were a number of important studies in the nineteenth century, it largely went out of fashion in the mid-twentieth century.<sup>[12]</sup> In the last thirty years there has been an enormous increase in interest in this field, which is vital to the growing practice of building conservation.<sup>[13]</sup>

# 11 Early writers on construction history

The earliest surviving book detailing historical building techniques is the treatise of the Roman author, Vitruvius, but his approach was neither scholarly nor systematic. Much later, in the Renaissance, Vasari mentions Filippo Brunelleschi's interest in researching Roman building techniques, although if he wrote anything on the subject it does not survive. In the seventeenth century, Rusconi's illustrations for his version of Leon Battista Alberti's treatise explicitly show Roman wall construction but most of the interest in antiquity was in understanding its proportions and detail and the architects of the time were content to build using current techniques. While early archaeological studies and topographic works such as the engravings of Giovanni Battista Piranesi show Roman construction they were not explicitly analytical and much of what they do show is made up.

## 12 Nineteenth century studies on construction history

In the nineteenth century, lecturers increasingly illustrated their lectures with images of building techniques used in the past and these type of images increasingly appeared in construction text books, such as Rondelet's. The greatest advances however were made by English and French (and later German) architects attempting to understand, record and analyse Gothic buildings. Typical of this type of writing are the works of Robert Willis in England, Viollet-le-Duc in France and Ungewitter in Germany. None of these however were seeking to suggest that the history of construction represented a new approach to the subject of architectural history. August Choisy was perhaps the first author to seriously attempt to undertake such a study.

## 13 The early twentieth century studies of the construction history

Santiago Heurta has suggested that it was modernism, with its emphasis on the employment of new materials, that abruptly ended the interest in construction history that appeared to have been growing in the last few decades of the nineteenth century and the early years of the twentieth. With the advent of concrete and steel frame construction, architects, who had been the chief audience for such studies, were no longer as interested as they had been in understanding traditional construction, which suddenly appeared redundant. Very little was thus published between 1920 and 1950. The revival of interest started in archaeology with the studies of Roman construction in the 1950s, but it was not until the 1980s that construction history began to emerge as an independent field.

#### **13.1** The late twentieth century

By the end of the twentieth century, steel and concrete construction were themselves becoming the subject of historical investigation. The Construction History Society was formed in the UK in 1982. It produces the only academic international journal devoted to the subject annually. The First International Congress on Construction History was held in Madrid in 2003.<sup>[14]</sup> This was followed by the Second International Congress in 2006 <sup>[15]</sup> in Queens College, Cambridge, England and the Third International Congress held in Cottbus in 2009,<sup>[16]</sup> and the Fourth International Congress held in Paris in July 2012 <sup>[17]</sup>

#### 14 See also

- History of architecture
- Timeline of architecture
- History of water supply and sanitation
- Burned house horizon

#### 15 References

- Alfred Swenson and Pao-Chi Chang, "History of Building"
- [2] Atkinson, Richard, Stonehenge Penguin Books 1956
- [3] A paper showing the joints used at Stonehenge
- [4] Johnson, Anthony, Solving Stonehenge: The New Key to an Ancient Enigma. (Thames & Hudson, 2008) ISBN 978-0-500-05155-9
- [5] Trudy S. Kawami, "Parthian Brick Vaults in Mesopotamia, Their Antecedents and Descendants" Columbia University
- [6] Alfred Swenson and Pao-Chi Chang (Britannica), "The History of Building Construction
- [7] Hunt, Norman. Living in ancient Greece. New York, N.Y.: Chelsea House Publishers, 2009. 24. ISBN 0816063397
- [8] Strickland, Carol, and Amy Handy. *The Annotated Arch:* A Crash Course in the History of Architecture. Kansas City, MO: Andrews McMeel Pub., 2001. 12. ISBN 0740710249
- [9] "The History of Building"
- [10] Stephany, Erich Der Dom zu Aachen (Aachen Cathedral) Arend und Ortmann, Aachen, 1972
- [11] Upton, Dell. Architecture in the United States. Oxford: Oxford University Press, 1998. 153. ISBN 019284217X
- [12] Bill Addis. Building: 3000 years of Design Engineering and Construction. Phaidon. 2007. p. 632
- [13] A.Becche, M.Corradi, F.Foce & O. Pedemonte (eds.). Construction History: Research Perspectives in Europe. Associazione Eduardo Benvenuto. 2004
- [14] First International Congress on Construction History Madrid 2003

- [15] Second International Congress on Construction History'at University of Cambridge, 2006
- [16] Third International Congress on Construction History May 2009
- [17] Fourth International Congress on Construction History Paris, July 2012.

### 16 External links

- History of construction at DMOZ
- Construction History Society (International)
- Construction History Society (USA)
- Sociedad Espanola de Historia de la Construction (in Spanish)
- I. International Congress on Construction History: Congress Page (English) including free online proceedings
- II. International Congress on Construction History: Congress Page (English) including free online proceedings
- III. International Congress on Construction History: Congress page (English) including free online proceedings and review (German)
- IV. International Congress on Construction History: to be held in Paris in 2012

#### 17 Text and image sources, contributors, and licenses

#### 17.1 Text

History of construction Source: http://en.wikipedia.org/wiki/History%20of%20construction?oldid=634820444 Contributors: William Avery, Charles Matthews, Mike Rosoft, Alansohn, Arthena, Hohum, Woohookitty, Mandarax, BD2412, Vegaswikian, DVdm, Bg-white, Fnorp, Howcheng, Ospalh, Yvwv, SmackBot, Edgar181, Roede, Jprg1966, Bazonka, Jerome Charles Potts, Kyuss-Apollo, Bejnar, Vgy7ujm, Jim Derby, Eastlaw, ShelfSkewed, Jac16888, Dougweller, Bjenks, Magioladitis, Gun Powder Ma, MuteJoe, Sm8900, CommonsDelinker, Nev1, Zenthul, Dkhiggin, Roland zh, Tataryn, Tiptoety, Vanished user ewfisn2348tui2f8n2fio2utjfeoi210r39jf, Prof saxx, Denisarona, Soporaeternus, ClueBot, Mild Bill Hiccup, Bufi, Avoided, Thatguyflint, Addbot, Pen & Paperless, Fluffernutter, Luckas Blade, Sitehut, Yobot, Fraggle81, AnomieBOT, AdjustShift, Materialscientist, Eumolpo, JohnnyB256, Jeffrey Mall, GrouchoBot, Omnipaedista, Elockid, Mean as custard, Bento00, Zilyuki, RA0808, Tommy2010, Wikipelli, DrArchitect, ClueBot NG, WikiPuppies, HMSSolent, BG19bot, Mark Arsten, OttawaAC, Paintographer, Tkm888660, Pratyya Ghosh, Faizan, Epicgenius, Constructingmaster and Anonymous: 48

#### 17.2 Images

- File:1858\_Illustration\_of\_Ancient\_Masonry\_Italy\_Greece.jpg Source: http://upload.wikimedia.org/wikipedia/commons/1/14/1858\_ Illustration\_of\_Ancient\_Masonry\_Italy\_Greece.jpg License: Public domain Contributors: New York Public Library Archives Original artist: William Barclay Parsons Collection
- File:876MilanoDuomo.JPG Source: http://upload.wikimedia.org/wikipedia/commons/e/ec/876MilanoDuomo.JPG License: CC BY-SA 3.0 Contributors: Own work Original artist: MarkusMark
- File:Ambox\_important.svg Source: http://upload.wikimedia.org/wikipedia/commons/b/b4/Ambox\_important.svg License: Public domain Contributors: Own work, based off of Image:Ambox scales.svg Original artist: Dsmurat (talk · contribs)
- File:Ancient\_ziggurat\_at\_Ali\_Air\_Base\_Iraq\_2005.jpg Source: http://upload.wikimedia.org/wikipedia/commons/9/93/ Ancient\_ziggurat\_at\_Ali\_Air\_Base\_Iraq\_2005.jpg License: CC BY 3.0 Contributors: en-WP: http://en.wikipedia.org/wiki/Image: Ancient\_ziggurat\_at\_Ali\_Air\_Base\_Iraq\_2005.jpg Original artist: en:User:Hardnfast
- File:Archaeological\_site\_of\_Akrotiri\_-\_Museum\_of\_prehistoric\_Thera\_-\_Santorini\_-\_bronze\_saw\_-\_01.jpg Source: http://upload.wikimedia.org/wikipedia/commons/6/6c/Archaeological\_site\_of\_Akrotiri\_-\_Museum\_of\_prehistoric\_Thera\_-\_Santorini\_ -\_bronze\_saw\_-\_01.jpg License: CC BY-SA 3.0 Contributors: Own work Original artist: Norbert Nagel
- File:Brunelleshi-and-Duomo-of-Florence.png Source: http://upload.wikimedia.org/wikipedia/commons/6/63/ Brunelleshi-and-Duomo-of-Florence.png License: Public domain Contributors: ? Original artist: ?
- File:Burj\_dubai\_aerial\_closeup.jpg Source: http://upload.wikimedia.org/wikipedia/commons/d/d6/Burj\_dubai\_aerial\_closeup.jpg License: GFDL Contributors: Own work Original artist: Aheilner
- File:Castle\_Bodiam1\_cz.jpg Source: http://upload.wikimedia.org/wikipedia/commons/d/d1/Castle\_Bodiam1\_cz.jpg License: CC BY 3.0 Contributors: Own work Original artist: Misterzee
- File:Commons-logo.svg Source: http://upload.wikimedia.org/wikipedia/en/4/4a/Commons-logo.svg License: ? Contributors: ? Original artist: ?
- File:Construction\_Workers.jpg Source: http://upload.wikimedia.org/wikipedia/commons/4/4a/Construction\_Workers.jpg License: CC BY 2.0 Contributors: flickr Original artist: photo taken by flickr Paul Keheler
- File:Cupola\_di\_santa\_maria\_del\_fiore\_dal\_campanile\_di\_giotto,\_02.JPG Source: http://upload.wikimedia.org/wikipedia/ commons/5/51/Cupola\_di\_santa\_maria\_del\_fiore\_dal\_campanile\_di\_giotto%2C\_02.JPG License: CC BY 2.5 Contributors: Own work (my camera) Original artist: sailko
- File:Dwelling\_made\_with\_mammoth\_bones.jpg Source: http://upload.wikimedia.org/wikipedia/commons/c/c1/Dwelling\_made\_ with\_mammoth\_bones.jpg License: CC BY-SA 3.0 Contributors: Own work Original artist: Momotarou2012
- File:Heddal\_stave\_church.jpg Source: http://upload.wikimedia.org/wikipedia/commons/0/0d/Heddal\_stave\_church.jpg License: ? Contributors: ? Original artist: ?
- File:Karnakpanorama.jpg Source: http://upload.wikimedia.org/wikipedia/commons/5/56/Karnakpanorama.jpg License: Public domain Contributors: Own work Original artist: Blalonde
- File:Kizhi\_church\_1.jpg Source: http://upload.wikimedia.org/wikipedia/commons/2/2e/Kizhi\_church\_1.jpg License: CC-BY-SA-3.0 Contributors: Own work Original artist: User:MatthiasKabel
- File:Luxor\_temple\_2.JPG Source: http://upload.wikimedia.org/wikipedia/commons/9/90/Luxor\_temple\_2.JPG License: Public domain Contributors: Transferred from en.wikipedia; transfer was stated to be made by User:Leoboudv. Original artist: Original uploader was Charlesdrakew at en.wikipedia
- File:Notre\_Dame\_dalla\_Senna\_crop.jpg Source: http://upload.wikimedia.org/wikipedia/commons/b/be/Notre\_Dame\_dalla\_Senna\_ crop.jpg License: CC BY 3.0 Contributors: Wikipedia Commons Original artist: Zuffe
- File:Old\_timer\_structural\_worker2.jpg Source: http://upload.wikimedia.org/wikipedia/commons/c/c6/Old\_timer\_structural\_ worker2.jpg *License:* Public domain *Contributors:* Edited version of Image:Old timer structural worker.jpg. *Original artist:* Taken by Lewis Hine, edited by Durova
- File:P\_parthenon.svg Source: http://upload.wikimedia.org/wikipedia/commons/f/f4/P\_parthenon.svg License: CC-BY-SA-3.0 Contributors: ? Original artist: ?
- File:Pantheon\_oculus.jpg Source: http://upload.wikimedia.org/wikipedia/commons/0/0e/Pantheon\_oculus.jpg License: CC BY-SA 3.0 Contributors: Own work Original artist: Poepoe

- File:Pfahlbaumuseum\_Unteruhldingen\_Steinzeitdorf\_Sipplingen\_Ringpalisade\_mit\_Wehrgang\_2010\_04\_10.jpg Source: http://upload.wikimedia.org/wikipedia/commons/6/6f/Pfahlbaumuseum\_Unteruhldingen\_Steinzeitdorf\_Sipplingen\_Ringpalisade\_mit\_ Wehrgang\_2010\_04\_10.jpg License: CC BY-SA 3.0 de Contributors: Self-photographed Original artist: Andreas F. Borchert
- File:Pieter\_Bruegel\_the\_Elder\_-\_The\_Tower\_of\_Babel\_(Vienna)\_-\_Google\_Art\_Project\_-\_edited.jpg Source: http: //upload.wikimedia.org/wikipedia/commons/f/fc/Pieter\_Bruegel\_the\_Elder\_-\_The\_Tower\_of\_Babel\_%28Vienna%29\_-\_Google\_ Art\_Project\_-\_edited.jpg License: Public domain Contributors: Levels adjusted from File:Pieter\_Bruegel\_the\_Elder\_-\_The\_Tower\_ of\_Babel\_(Vienna)\_-\_Google\_Art\_Project.jpg, originally from Google Art Project. Original artist: Pieter Brueghel the Elder (1526/1530–1569)
- File:Planes\_tools\_roman.jpg Source: http://upload.wikimedia.org/wikipedia/commons/f/f5/Planes\_tools\_roman.jpg License: CC BY-SA 3.0 Contributors: Saalburgmuseum Original artist: User:Bullenwächter
- File:Rekhmire-tomb-drawing-furniture.jpg
  Source: http://upload.wikimedia.org/wikipedia/commons/6/62/
  Rekhmire-tomb-drawing-furniture.jpg License: Public domain Contributors: http://www.unc.edu/courses/2005fall/art/080a/001/
  IMAGE%20BANK/misc%20images/rekhmire-tomb-drawing-furniture.jpg Original artist: Unknown
- File:Roemerkran.jpg Source: http://upload.wikimedia.org/wikipedia/commons/c/ca/Roemerkran.jpg License: CC-BY-SA-3.0 Contributors: ? Original artist: ?
- File:SFEC\_AEH\_-ThebesNecropolis-2010-RamsesII-021.jpg Source: http://upload.wikimedia.org/wikipedia/commons/8/80/SFEC\_ AEH\_-ThebesNecropolis-2010-RamsesII-021.jpg License: CC BY 3.0 Contributors: Own work Original artist: Steve F-E-Cameron
- File:Skara\_Brae\_12.jpg Source: http://upload.wikimedia.org/wikipedia/commons/b/b0/Skara\_Brae\_12.jpg License: CC-BY-SA-3.0 Contributors: Own work Original artist: Wknight94
- File:Thermae\_of\_Caracalla\_Panorama.jpg Source: http://upload.wikimedia.org/wikipedia/commons/8/8e/Thermae\_of\_Caracalla\_ Panorama.jpg License: CC BY-SA 3.0 Contributors: Own work Original artist: Chris 73
- File:Unbalanced\_scales.svg Source: http://upload.wikimedia.org/wikipedia/commons/f/fe/Unbalanced\_scales.svg License: Public domain Contributors: ? Original artist: ?
- File: Villard Buttress Reims. jpg Source: http://upload.wikimedia.org/wikipedia/commons/0/05/Villard Buttress Reims. jpg License: Public domain Contributors: Transferred from en.wikipedia; transferred to Commons by User: Kurpfalzbilder. de using Commons Helper. Original artist: Original uploader was Wetman at en.wikipedia
- File:Wiki\_letter\_w\_cropped.svg Source: http://upload.wikimedia.org/wikipedia/commons/1/1c/Wiki\_letter\_w\_cropped.svg License: CC-BY-SA-3.0 Contributors:
- Wiki\_letter\_w.svg Original artist: Wiki\_letter\_w.svg: Jarkko Piiroinen
- File:Woolworth\_Building\_2\_Feb.\_1912\_LC-USZ62-105567.jpg Source: http://upload.wikimedia.org/wikipedia/commons/6/6a/ Woolworth\_Building\_2\_Feb.\_1912\_LC-USZ62-105567.jpg License: Public domain Contributors: This image is available from the United States Library of Congress's Prints and Photographs division under the digital ID cph.3c05567. This tag does not indicate the copyright status of the attached work. A normal copyright tag is still required. See Commons:Licensing for more information. Original artist: Irving Underhill

#### 17.3 Content license

• Creative Commons Attribution-Share Alike 3.0